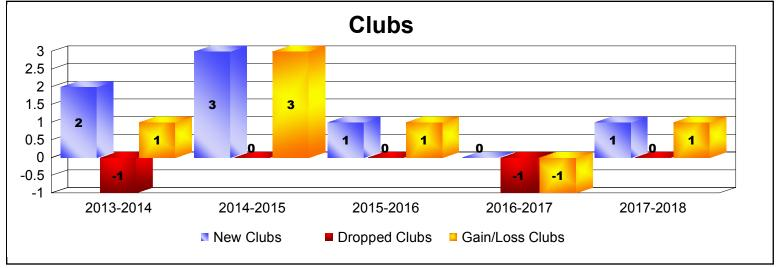
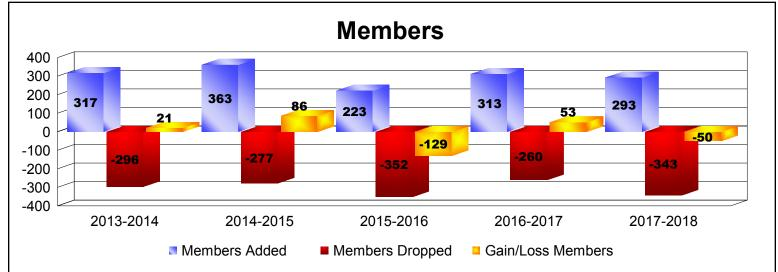
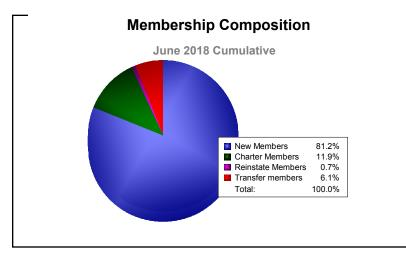
District 2 A2

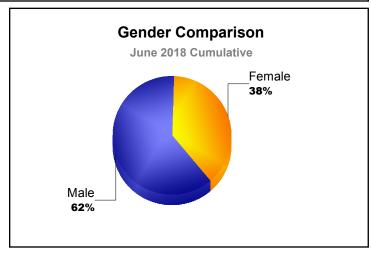
As of June 2018 Cumulative

Year	New Clubs	Dropped Clubs	Gain/ Loss Clubs	New Members	Charter Members	Reinstate Members	Transfer Members	Total Member Added	Total Members Dropped	Gain/ Loss Members
2013-2014	2	-1	1	225	65	16	11	317	-296	21
2014-2015	3	0	3	245	85	21	12	363	-277	86
2015-2016	1	0	1	181	28	6	8	223	-352	-129
2016-2017	0	-1	-1	300	2	5	6	313	-260	53
2017-2018	1	0	1	238	35	2	18	293	-343	-50
Average	1	0	1	238	43	10	11	302	-306	-4









MBR0065 Page 1 of 1 8/27/2018 9:20:49AM